


Kalmar - Selected carve-out and pro forma financial figures



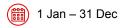
Selected Key Carve-Out Financials

EUR (m)	2021	2022	2023	Q1 2023	Q1 2024
Combined Statement of Income					
Total Sales	1,512	1,943	2,050	485	439
Sales (excl. NAVIS and Heavy Cranes)	1,384	1.868	2.009	485	439
Eco Portfolio Sales	480	660	718	160	176
% of sales	31.7%	34.0%	35.1%	33.0%	40.0%
Comparable Operating Profit	100	169	255	56	54
% of sales	6.6%	8.7%	12.4%	11.6%	12.3%
Comparable Operating Profit, (excl. Navis and Heavy Cranes)	118	189	261	58	54
% sales (Excl. Navis and Heavy Cranes)	8.5%	10.1%	13.0%	12.0%	12.2%
Profit before Taxes	319	118	241	56	48
Profit for the Period	261	93	194	45	33
% of sales	17.3%	4.8%	9.5%	9.3%	7.6%
Depreciation, Amortisation and Impairment	54	52	57	14	14
Combined Balance Sheet					
Total Assets	1.760	1,904	1.846	1,965	1.867
Net Working Capital	62	62	92	134	49
Other Key Figures					
Return on Capital Employed (ROCE)	30.4 %	12.4 %	24.4 %	15.4 %	22.5 %
Capital Expenditure	38	60	82	20	17
Orders Received	2,063	2,081	1,705	471	402
Order Book	1,302	1,428	1,024	1,390	972
Cash Flow from Operations Before Finance Items and Taxes	88	178	257	(2)	102
Research and Development Costs	(60)	(50)	(54)	(13)	(12)
Number of Employees at the End of the Period	4,955	5,099	4,991	5,110	5,118



Financial Summary Key Profit and Loss Items

	Carve-Out					Pro forma	
						000	
In EUR (m)	2021	2022	2023	Q1 2023	Q1 2024	2023	Q1 2024
Sales, excl. Navis	1,384	1,868	2,009	485	439	2,050	439
% Growth	-	35.0%	7.5%	31%	(9.4)%	-	-
Eco Sales	480	660	718	160	176	-	-
% of Sales	31.7%	34.0%	35.1%	33.0%	40.0%	-	-
Gross Profit	323	386	509	122	112	509	112
% Margin	21.4%	19.8%	24.8%	25.2%	25.6%	24.8%	25.6%
Comparable OP Profit, excl. Navis and heavy cranes	118	189	261	58	54	-	-
% Margin	8.5%	10.1%	13.0%	12.0%	12.2%	-	-
Comparable OP Profit	100	169	255	56	54	255	54
% Margin	6.6%	8.7%	12.4%	11.6%	12.3%	12.4%	12.3%
EBITDA	375	171	297	70	60	261	68
% Margin	24.8%	8.8%	14.5%	14,4%	13.6%	12.7%	15.4%





Financial Summary Key Balance Sheet Items

	Carve-Out					Pro forma	
	· · · · · · · · · · · · · · · · · · ·	(iii)					
In EUR (m)	2021	2022	2023	Q1 2023	Q1 2024	Q1 2024	
Total current assets	1,121	1,266	1,190	1,330	1,216	1,051	
o/w Cash	103	100	83	87	80	242	
o/w Net Working Capital	62	62	92	134	49	-	
Total non-current assets	638	639	656	635	651	653	
Total Assets	1,760	1,905	1,846	1,965	1,867	1,704	
Invested Equity	776	853	818	923	868	526	
Total non-current liabilities	198	181	243	189	245	498	
Total current liabilities	786	871	785	852	754	680	
Total Invested Equity and Liabilities	1,760	1,905	1,846	1,965	1,867	1,704	
Net Indebtedness	-	-	-	-	-	146	
x Leverage	-	-	-	-	-	LTM 0.5x	
Gearing, %	-	-	-	 - -	-	27.6%	

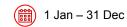




Financial Summary Key Cash Flow Items

	Carve-Out					Pro forma	
In EUR (m)	2021	2022	2023	Q1 2023	Q1 2024	2023	Q1 2024
Capital Expenditure	38	60	82	20	17	-	-
% Sales	2.5%	3.1%	4.0%	4.2%	3.8%	-	-
Change in Working Capital	(42)	12	(32)	(70)	42	-	-
% Change in Sales	(2.8)%	0.6%	(1.5)%	(14.5)%	9.5%	-	-
Cash Flow from Operations Before Finance Items and Taxes	88	178	257	(2)	102	-	-
Operating Cash Flow	73	162	221	(12)	84	-	-
% Cash Conversion ¹	-	-	86%	-	-	-	-

¹ Cash Conversion defined as cash flow from Operations Before Finance Items and Taxes over EBITDA





Disclaimer

This presentation is for information purposes only. This presentation does not constitute or form part of, and should not be construed as, any offer or invitation to sell or issue, or any solicitation of any offer to purchase or subscribe for any securities of Cargotec Corporation ("Cargotec") or Kalmar"), a company to be incorporated in connection with the contemplated demerger of Cargotec (the "Demerger"), in any jurisdiction.

The securities referred to herein have not been and will not be registered under the U.S. Securities Act of 1933 ("US Securities Act"), or any U.S. state securities laws, and may not be offered or sold in the United States, unless such securities are registered under the US Securities Act, or pursuant to an exemption from, or in a transaction not subject to, the registration requirements under the US Securities Act and applicable state or local securities laws. The Kalmar shares have not been approved or disapproved by the US Securities Act and Exchange Commission, any state securities commission or any other regulatory authority in the United States, nor have any of the foregoing authorities passed comment upon, or endorsed the merit of, the Demerger or the accuracy or the adequacy of the information contained in this presentation. Any representation to the contrary is a criminal offense under U.S. law.

This presentation does not constitute a notice to convene a general meeting of shareholders, nor does it constitute a demerger and listing prospectus. No part of this presentation, nor the fact of its distribution, should form the basis of, or be relied on in connection with, any contract or decision whatsoever. Any decision with respect to the contemplated Demerger should be made solely on the basis of information contained in the notice to the general meeting of shareholders, as applicable, and the demerger and listing prospectus as well as on an independent assessment of the information on Caracterial Prospectus or a more completed shares and the contemplated Demerger. You should read carefully the section captioned "Risk Factors" in the demerger and listing prospectus for a more complete discussion of the risks relating to the Demerger.

This presentation includes forward-looking statements within the meaning of Section 27A of the US Securities Act and Section 21E of the U.S. Securities Exchange Act of 1934, and are based on present plans, estimates, projections and expectations and are not guarantees of future performance. These forward-looking statements are subject to numerous risks, uncertainties and assumptions, including risks relating to the contemplated Demerger and its completion. These forward-looking statements reflect knowledge and information available at, and speak only as of, the date they are made, which, even though they seem to be reasonable at present, may turn out to be incorrect. Except as required by law, Cargotec and Kalmar undertake no obligation to update or revise publicly any forward-looking statements, whether as a result of new information, future events or otherwise, after the date hereof or to reflect the occurrence of unanticipated events. Readers are cautioned not to place undue reliance on such forward-looking statements.

The information contained in this presentation is provided as of the date of this presentation (or at a different date as indicated herein) and is subject to change without notice. Kalmar and Cargotec are under no obligation to update or keep current the information contained in this presentation.

Kalmar's historical carve-out financial information included in this presentation may not accurately reflect what Kalmar's actual operations, financial position and result of operations would have been had Kalmar and its subsidiaries operated as an independent group and had it presented stand-alone financial statements during the periods presented, and they may not be indicative of Kalmar's future operations, financial position and/or result of operations.

The unaudited pro forma financial information contained in this presentation has been prepared for illustrative purposes only, and because of its nature, it addresses a hypothetical situation and is not intended to project the results of operations or financial position of Kalmar for any future period or as at any future date.

This presentation includes certain performance measures which, in accordance with the "Alternative Performance Measures" guidance issued by the European Securities and Markets Authority, are not accounting measures defined or specified in IFRS accounting standards, and therefore are considered as alternative performance measures. Alternative performance measures should not be viewed in isolation or as a substitute to the financial measures under IFRS accounting standards. All companies do not calculate alternative performance measures in a uniform way, and therefore, the alternative performance measures presented by other companies.

The market and industry data and forecasts included in this presentation were obtained from internal surveys, estimates, experts and studies, where appropriate, as well as external market research, publicly available information and industry publications. Statistics, data and other information relating to markets, market sizes, market sizes, and information from industry associations and other market data providers, internal financial and operational information supplied by, or on behalf of, Cargotec, and publicly available information from other sources. Cargotec and its affiliates, directors, officers, advisors and employees make any representations or warranties in relation thereto. Such data and forecasts or sought to verify that the information remains accurate as of the date of this presentations or warranties in relation thereto. Such data and forecasts are included herein for information purposes only. Market data included in this presentation and not attributed to a specific source are estimates of Cargotec and have not been independently verified. By attending this presentation you acknowledge that you will be solely responsible for forming your own view of the potential future performance of the business of Kalmar.

